PUCK-12



ANTENNAS | PUCK-12

2-IN-1 IOT/M2M ANTENNA

2X2 DUALBAND WI-FI (MIMO)





5000-6000 MHz

2x2 MIMO











IP 68

Chemical Protection





2-in-1 high performance multi frequency

- Dual-band Wi-Fi (2 x MIMO)
- Ground plane independent
- Robust, vandal resistant and water proof (IP68) antenna
- Ideal for IoT/M2M use
- Ultra-versatile mounting options for easy installation



Product Overview

Poynting's new PUCK range offers a small profile antenna which can be used in the IoT/M2M, Smart Meter, Smart Utilities, Transportation, Marine and the Agricultural/Farming markets. The PUCK-12 consists of a 2-in-1 antenna system within a single housing, featuring 2x2 MIMO Wi-Fi (Dual-band 2.4GHz & 5GHz). The antenna provides two separate dual-band Wi-Fi antennas offering concurrent 2.4GHz and 5GHz bands, capable of 802.11n and 802.11ac/ax with 2x2 MIMO. The PUCK exceeds the performance of many competitors due to the attention to design of this high-performance antenna. The radiation patterns of all radiating elements provide an excellent balance between omnidirectionality, pattern diversity and good radiation abilities at the desired elevation, which is often overlooked in such a small size antenna. Despite its small size, this antenna provides excellent performance especially at the higher frequency bands, where performance is critical for Wi-Fi throughput and connection stability.

Features

- Small & Low-Profile (100mm x h 36mm)
- Careful mechanical design provides ruggedness, corrosion, water and dust resistance (IP68)
- Fire Resistant (complies with ECE-R 118.02)
- **UV Stable Enclosure**
- Ground plane independent performs consistently with and without a ground plane
- Easy installation; multi implementation options (as standard)
 - Spigot Mount
 - Magnetic Mount
 - Adhesive Tape Mount
 - Bracket Mount

Application Areas

- Smart Utilities: Smart Power, Gas & Water Metering
- Smart Buildings: Climate control, access control, security, irrigation
- Digital Signage
- Warehouses & Logistic systems
- Industrial factory automation, robotic machinery and other M2M systems
- Transport (Busses, Utility & Public Safety)
- Mining Vehicles & Machinery communications, telemetry and automation (M2M & IoT)
- Agricultural machinery
- Marine: small boats, yachts near to coastlines or inner waters.





Frequency Bands – Wi-Fi

The PUCK-12 is suitable for the following Wi-Fi frequency bands | 2400-2500 MHz | 5000-6000 MHz |



Antenna Overview

	Wi Fi
Ports	1 & 2
SISO / MIMO	2x2 MIMO
Frequency Bands	2.4 - 2.5 & 5-6 GHz,
Peak Gain	7.5 dBi
Coax Cable Type	RTK-031
Coax Cable Length	2m
Connector Type	SMA Male
	(RP-SMA Adapter included)



Wi-Fi Electrical Specifications

2400-2500 MHz Frequency: 5000-6000 MHz

Gain (Max): 7 dBi

VSWR: ≤2.5:1 over 95% of the band

Feed power handling: 10 W

Nominal input impedance: 50 Ohm (nominal)

Polarisation: Linear Vertical

> 0.45 dB/m @ 900 MHz 0.71 dB/m @ 2000 MHz

Coax cable loss: 0.79 dB/m @ 2500 MHz 0.9 dB/m @ 3000 MHz

Path to Ground: Yes

Coax Cable & Connector Type - Wi-Fi

Cable length: 2m ±5%

Coax cable type: RTK-031

Connector type: SMA (Male)

Coax Cable & Connector Type -

Cable length: 2m ±5%

Coax cable type: RTK-031

Connector type: SMA (Male)

Adapters: 2x RPSMA(m) To SMA (f)

*The coax cables & connectors are factory mounted to the antenna

Product Box Contents

Antenna: A-PUCK-0012-V1-01

Ø20 Threaded Spigots (Up to 60mm Mounting bracket: clamping thickness), Adhesive Surface

Mounting & Magnetic Mount

Adapters: 2x RPSMA(m) To SMA (f) **Ordering Information**

Commercial name: PUCK-12

Order product code: A-PUCK-00012-V1-01

EAN number: 6009880915248

Mechanical Specifications

Product dimensions Ø99.3 mm x 36 mm

Packaged dimensions: 150 mm x 150mm x 120mm

Weight: 0.376kg

Packaged weight: 0.507kg

Radome material: PC+ABS (Halogen free)

Radome colour: Pantone Black

Ø20 Threaded Spigot, Pole, Wall, Surface and **Mounting Type:**

Magnetic mount

Environmental Specifications, Certification & Approvals

Wind Survival: <220 km/h

Temperature Range

-40°C to +80°C (Operating):

Environmental Conditions: Outdoor/Indoor

Water ingress protection IP 68

ratio/standard:

Salt Spray: MIL-STD 810F/ASTM B117

Operating Relative Humidity: Up to 98%

Storage Humidity: 5% to 95% - non-condensing

Storage Temperature: -40°C to +80°C

Flammability Rating: UL 94-HB, ECE-R118.02 Certified cables

Impact resistance:

Complies with CE, EN, CSA, RoHS and **Product Safety &** IEC standards, E-mark certified **Environmental:**



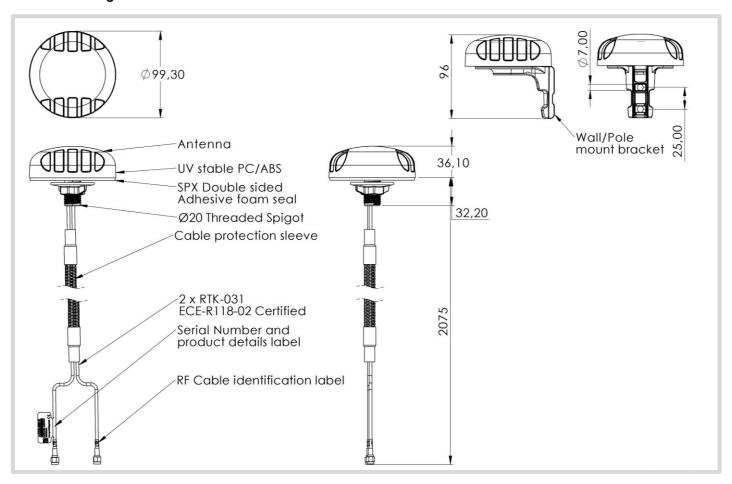








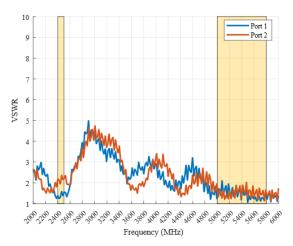
Technical Drawings





Antenna Performance Plots

VSWR: Wi-Fi Antenna



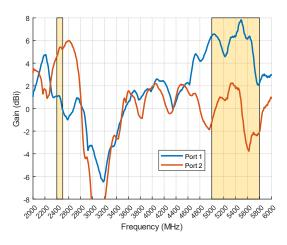
Voltage Standing Wave Ratio (VSWR)*

VSWR is a measure of how efficiently radio-frequency power is transmitted from a power source, through a transmission line, into a load. In an ideal system, 100% of the energy is transmitted which corresponds to a VSWR of 1:1.

The PUCK-12 delivers superior performance across all bands with a VSWR of ≤2.5:1 over 95% of the band

*Measured with 2m low loss cable

Gain: Wi-Fi Antenna



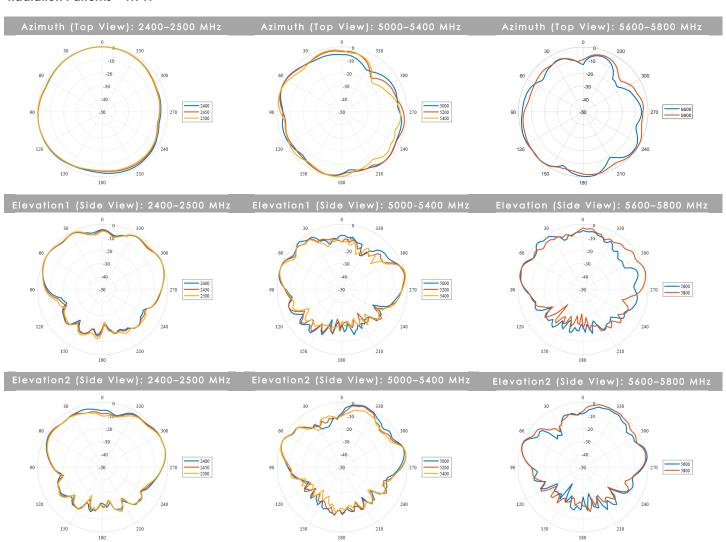
Gain in dBi

7.5 dBi is the peak gain across all bands from 2400-2500 & 5000 – 5800 MHz

Peak Gain @ different bands: 5.0 dBi @2400-2500 MHz Peak Gain @ different bands: 7.5 dBi @ 5000-5800 MHz



Radiation Patterns – Wi-Fi





Mounting Options

Many Mounting Possibilities – included as standard

Poynting's new PUCK antenna range provides easy installation with the multiple mounting options. This includes as standard:

- Spigot Mount two different lengths included (40mm & 80mm)
- Vertical Pole mount (inner & outer mounting for smaller and larger poles)
- Horizontal Pole Mount (e.g. marine rails)
- Magnetic Mount
- Surface Mount (Double Sided Tape)
- Wall Mount



Spigot Mount

Removable 40mm & 80mm threaded spigot (included)



Vertical Pole Mount

Pole/Wall Mounting bracket (included)



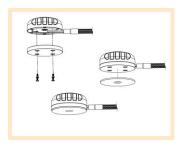
Magnetic Mount

Magnetic Base (included)
For temporary and low
mobility installations.



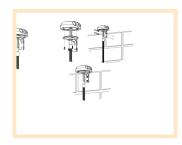
Horizontal Pole Mount

Pole/Wall Mounting bracket (included)



Surface Mount

Adhesive Surface Mounting (included) or can also be directly secured with longer M4 bolts (not included) to the female threaded inserts located in the antenna base



Wall Mount

Pole/Wall Mounting bracket (included)



Additional Accessories

See accessories technical specifications on www.poynting.tech

Contact Poynting

Poynting Antennas (Pty) Ltd - Head Office
Unit 4, N1 Industrial Park
Landmarks Avenue,
Samrand, 0157

Samrand, 0157 South Africa

Phone: +27 (0) 12 657 0050 **E-mail:** sales@poynting.co.za

Poynting Europe

Regus Business Center Neue Messe Riem Kronstadter Straße 4 81677 München Germany

Phone: +49 89 208026538

E-mail: sales-europe@poynting.tech