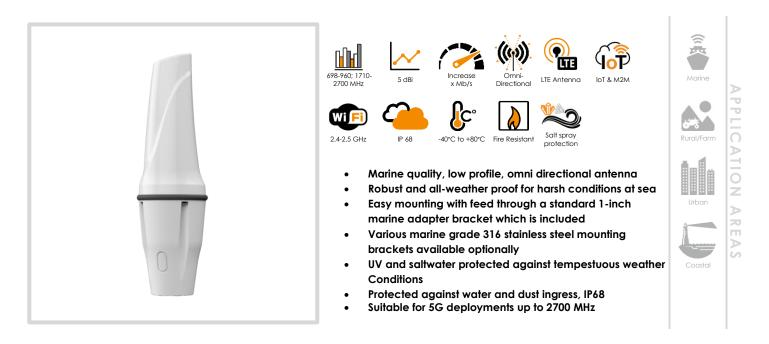
OMNI-403



ANTENNAS | OMNI-403 SERIES OMNI DIRECTIONAL LTE ANTENNA MARINE & COASTAL 698MHZ – 2700MHZ ANTENNA



Product Overview

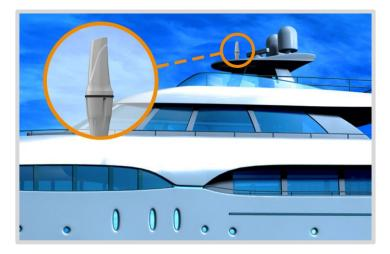
The OMNI-403 is a wide band LTE antenna with a smaller profile radome which is specifically designed for adverse marine & coastal environments. This antenna uses a standard 1-inch (14 TPI) marine mount for simplified installation to most standard marine attachments. The antenna is designed for superior pattern control over the entire frequency range, making the OMNI-403 an exceptional omni-directional antenna for its size and application. Poynting Antennas achieves this through a new antenna design using multiple dipoles and a unique (patented) feed network. This antenna covers all contemporary LTE operating frequencies with excellently balanced gain across all frequencies, enhancing LTE performance features, such a multi carrier aggregation (CA). This antenna is suitable on all 5G networks up to 2700 MHz.

Features

- Medium gain omni-directional antenna
- The antenna is purpose-built for marine and coastal applications
- Fits directly to standard 1-inch (14 TPI) marine mount
- UV and salt-water resistant
- Robust and weather resistant

Application Areas

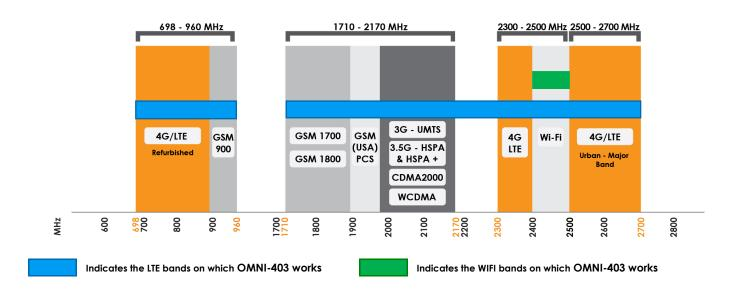
- Marine applications / Yachts / Boats / Ferries
- Enhanced LTE Reception
- IoT and M2M
- Poor data signal reception
- Improve data transmission connection reliability & stability





Frequency bands

The OMNI-403 is a marine antenna that works from | 698-960 MHz | 1710-2700 MHz |



Antenna Overview

Frequency Bands	698 MHz - 2700 MHz
Peak Gain	5 dBi
Connector Type	N-type female



standards

Electrical Specification	IS
Frequency bands:	698-960 MHz 1710-2700 MHz
Gain (max):	5 dBi
VSWR:	≤ 2:]
Feed power handling:	10 W
Input impedance:	50 Ohm (nominal)
Polarisation:	Linear Vertical
DC short:	Path to Ground
Connector Type	
Connector type: *The con	N-type female* nnector is bulkhead mounted directly to the antenna
Product Box Contents	
Antenna:	A-OMNI-0403
Mounting bracket:	1" (14 TPI) Marine Adapter (BRKT-40)
Ordering Information	
Commercial name:	OMNI-403
Order product code:	A-OMNI-0403-V1-01
EAN number:	6009710920633
Mechanical Specificat	ions
Product dimensions:	± 250 mm x Ø75 mm (Incl. BRKT-40)
Packaged dimensions:	288mm x 97 mm x 97 mm
Weight:	0,35 Kg
Packaged weight:	0,50 Kg
Radome material:	UV Stable SAN Marine ASA
Radome colour:	Brilliant White Pantone P 179-1 C
Mounting Type:	Standard 1" -14 TPI marine mount

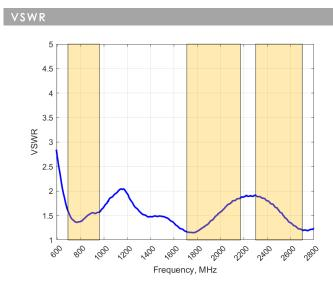
Environmental Specifications, Certification & Approvals

Wind Survival:	<190 km/h
Temperature Range (Operating):	-40°C to +80°C
Environmental Conditions:	Outdoor/Indoor
Water ingress protection ratio/standard	I: IP 68
Salt Spray:	MIL-STD 810G/ASTM B117
Operating Relative Humidity:	Up to 98%
Storage Humidity:	5% to 95% - non-condensing
Storage Temperature:	-40°C to +80°C
Enclosure Flammability Rating:	UL 94-HB
Impact resistance:	IK 10
Product Safety & Environmental:	Complies with CE and RoHS





Antenna Performance Plots



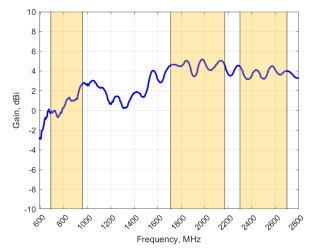
Voltage Standing Wave Ratio (VSWR)*

VSWR is a measure of how efficiently radio-frequency power is transmitted from a power source, through a transmission line, into a load. In an ideal system, 100% of the energy is transmitted which corresponds to a VSWR of 1:1

The OMNI-403 delivers superior performance across all bands with a VSWR of <2:1 $\,$

*Antenna VSWR measured with 2m low loss cable

GAIN: (excluding cable loss



Gain* in dBi

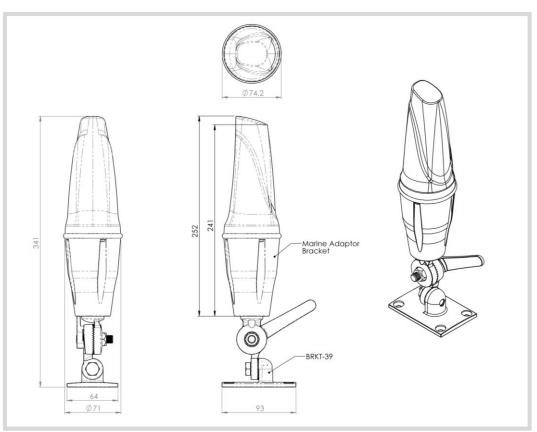
5dBi is the peak gain across all bands from 690-2700MHz

Gain @ 698-960MHz	2.8 dBi
Gain @ 1710-2700MHz	5 dBi

*Antenna gain measured with polarisation aligned standard antenna

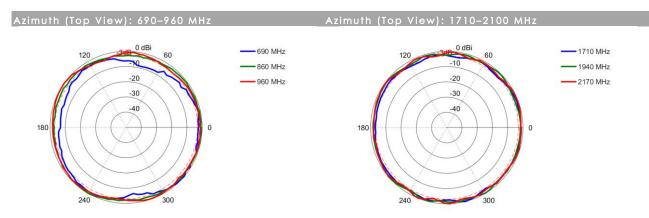
Technical Drawings

With Standard Marine Mounting and BRKT-39 (not included)

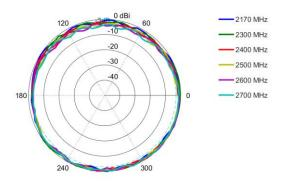




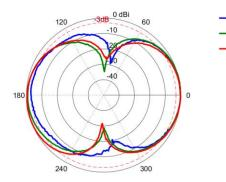
Radiation Patterns



Azimuth (Top View): 2300–2700 MHz

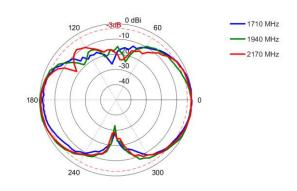


Elevation1 (Side View): 690–960 MHz

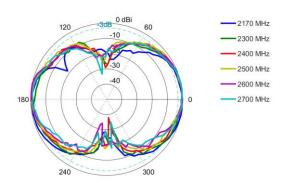


690 MHz 860 MHz 960 MHz

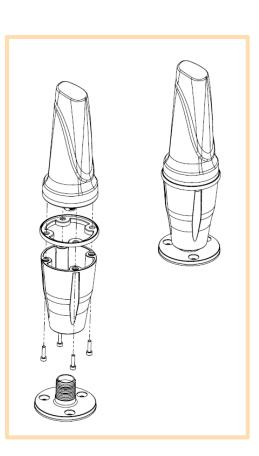
levation1 (Side View): 1710–2100 MH:



Elevation1 (Side View): 2300–2700 MHz



Mounting Options



Marine Bracket Mount

1" -14 TPI female adapter – included Mounts to standard marine brackets:

- BRKT-37: Flat Mount Optional
- BRKT-38: Ratchet Mount Optional
- BRKT-39: Rail Mount Optional

See Optional Accessories below

Also available: BRKT-41 with 1.25" - 11 TPI female adapter (Optional)

Poynting

Optional Accessories



BRKT-37

Marine flat mount antenna bracket 1"-14TPI 316 Stainless Steel



BRKT-38

Marine ratchet rail mount antenna bracket 1"-14TPI 316 Stainless Steel



BRKT-39

Heavy duty marine mount antenna bracket 1"-14TPI 316 Stainless Steel

See accessories technical specifications on <u>www.poynting.tech</u>

Contact Poynting

Poynting Antennas (Pty) Ltd - Head Office Unit 4, N1 Industrial Park

Landmarks Avenue, Samrand, 0157 South Africa Phone: +27 (0) 12 657 0050 E-mail: sales@poynting.co.za

Poynting Europe

Regus Business Center Neue Messe Riem Kronstadter Straße 4 81677 München Germany Phone: +49 89 208026538 E-mail: sales-europe@poynting.tech